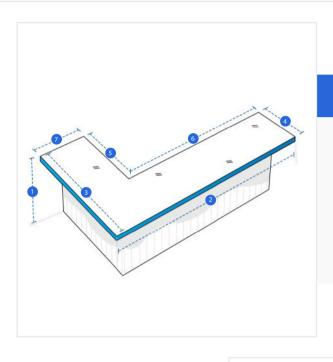


How to Measure Outdoor Bar Island Covers - Design 2

Measurement Instruction

- Give exact measurement from edge to edge.
- The height dimensions will remain same as provided by you.
- ✓ We add 1" to 2" leeway on the given width/depth for easy pull-in and pull-out.



Measurement (Inches)

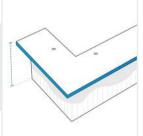
- 1. Height
- 3. Left Outer Depth
- 5. Left Inner Depth
- 7. Arm Width


- 2. Width
- 4. Depth

6. Inner Width

1. Height:

Height of the Outdoor Bar Island






2. Width:

Width of the Outdoor Bar Island

3. Left Outer Depth:

Outer Depth (Left) of the Outdoor Bar Island





4. Depth:

Depth of the Outdoor Bar Island

5. Left Inner Depth:

Inner Depth (Left) of the Outdoor Bar Island





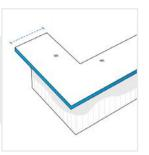
6. Inner Width:

Inner Width of the Outdoor Bar Island



7. Arm Width:

Arm Width of the Outdoor Bar Island



We encourage you to upload the image of the article you need the cover for - this helps our team ensure covers are designed keeping your requirements in mind.