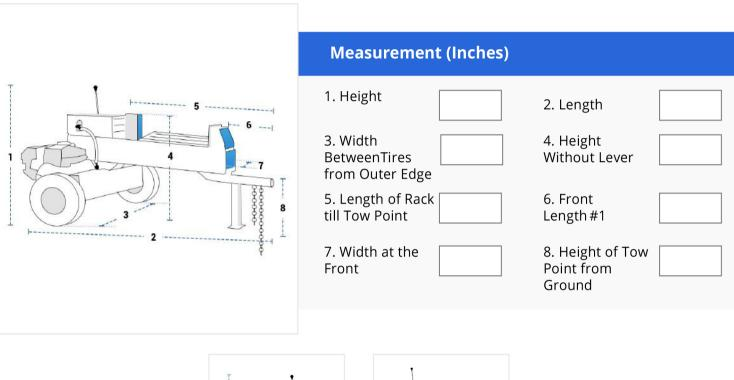


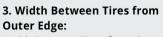
How to Measure Custom Log Splitter Covers - Dual Action Log Splitter

Measurement Instruction

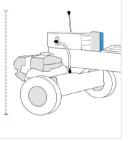
- ✓ Give exact measurement from edge to edge.
- ✓ We add 1" to 2" leeway on the given width/depth for easy pull-in and pull-out.
- ✓ The height dimensions will remain same as provided by you.

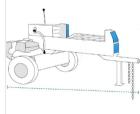


1. Height: Height of the Log Splitter

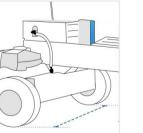


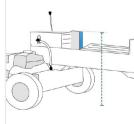
Width Between Tires from Outer Edge of the Log Splitter





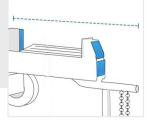
2. Length: Length of the Log Splitter

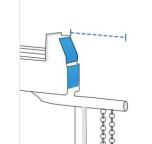




4. Height Without Lever: Height Without Lever of the Log Splitter

5. Length of Rack till Tow Point: Length of Rack till Tow Point of the Log Splitter

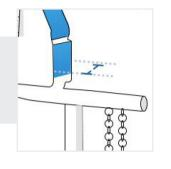




6. Front Length#1: Front Length(Side #1)



7. Width at the Front: Width at the Front of the Log Splitter





8. Height of Tow Point from Ground: Height of Tow Point from Ground of the Log Splitter

We encourage you to upload the image of the article you need the cover for - this helps our team ensure covers are designed keeping your requirements in mind.