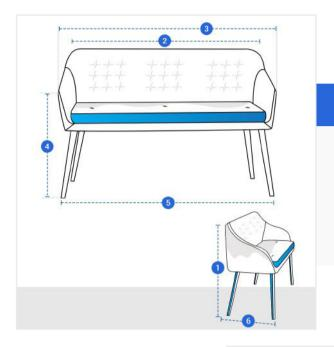


How to Measure Custom Bench Covers - Design 7

Measurement Instruction

- Give exact measurement from edge to edge.
- ✓ We add 1" to 2" leeway on the given width/depth for easy pull-in and pull-out.
- ✓ The height dimensions will remain same as provided by you.



Measurement (Inches)

- 1. Back Height
- 2. Back Width

3. Front Top Width

5. Front

Bottom Width

- 4. Front Height
 - - 6. Depth

1. Back Height:

Back Height of the Custom Bench



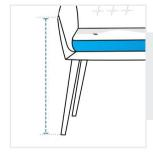
2. Back Width:

Back Width of the Custom Bench

3. Front Top Width:

Front Top Width of the Custom Bench





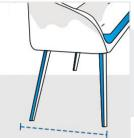
4. Front Height:

Front Height of the Custom Bench

5. Front Bottom Width:

Front Bottom Width of the Custom Bench





6. Depth:

Depth of the Custom Bench

We encourage you to upload the image of the article you need the cover for - this helps our team ensure covers are designed keeping your requirements in mind.