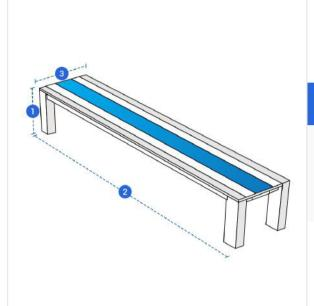


How to Measure Custom Bench Covers - Design 3

Measurement Instruction

- Give exact measurement from edge to edge.
- The height dimensions will remain same as provided by you.
- ✓ We add 1" to 2" leeway on the given width/depth for easy pull-in and pull-out.



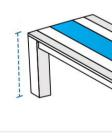
Measurement (Inches)

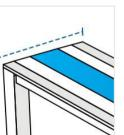
1. Height	2. Width
3. Depth	

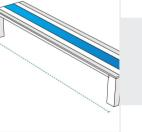


3. Depth:

Depth of the Custom Bench







2. Width: Width of the Custom Bench

We encourage you to upload the image of the article you need the cover for - this helps our team ensure covers are designed keeping your requirements in mind.