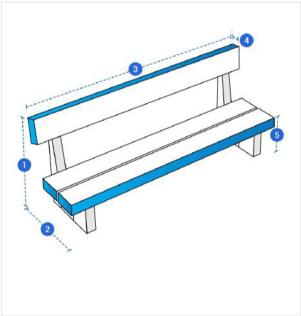


How to Measure Custom Bench Covers - Design 2

Measurement Instruction

- Give exact measurement from edge to edge.
- ✓ We add 1" to 2" leeway on the given width/depth for easy pull-in and pull-out.
- ✓ The height dimensions will remain same as provided by you.



Measurement (Inches)

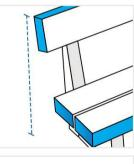
1. Back Height

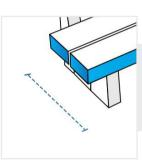
3. Width

- 2. Depth
- •
- 4. Depth#1
- 5. Front Height

1. Back Height:

Back Height of the Custom Bench



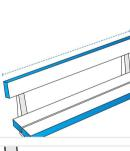


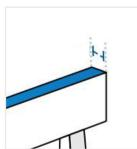
2. Depth:

Depth of the Custom Bench



Width of the Custom Bench

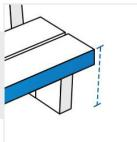




4. Depth#1: Depth (Side #1)

5. Front Height:

Front Height of the Custom Bench



We encourage you to upload the image of the article you need the cover for - this helps our team ensure covers are designed keeping your requirements in mind.